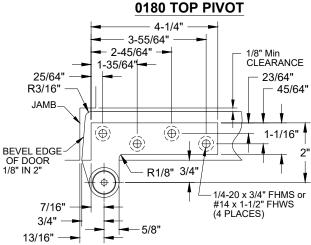
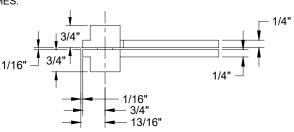
0180 TOP PIVOT, 3/4" OFFSET, NON-HANDED

NOTES:

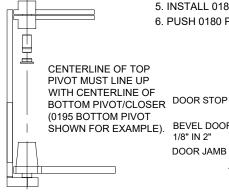
- 1. PIVOTS DRILLED FOR 1/4-20 x 3/4 FHMS OR #14 x 1-1/2" FHWS.
- 2. REINFORCING BY OTHERS.
- IT IS THE DOOR AND FRAME MANUFACTURERS RESPONSIBILITY TO CHECK THE HARDWARE SCHEDULE AND PREP THE DOORS AND FRAMES.
- 4. MAXIMUM DEGREE OF OPENING, 180°, TRIM PREMITTING.

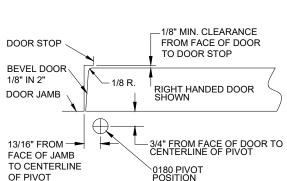


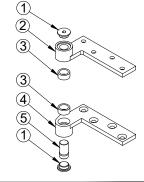


INSTALLATION INSTRUCTIONS

- 1. MEASURE $^{13}/_{6}$ " OUT FROM DOOR JAMB.
- 2. ALLOW %" MIN CLEARANCE FROM DOOR STOP TO DOOR FACE. MEASURE DOOR THICKNESS AND ADD 34".
- 3. WHERE THESE LINES INTERSECT DETERMINES THE CENTERLINE OF THE PIVOT POINT.
- 4. INSTALL 0180 DOOR PORTION PER TEMPLATE
- 5. INSTALL 0180 JAMB PORTION PER TEMPLATE.
- 6. PUSH 0180 PIVOT PIN IN PLACE AND SECURELY TIGHTEN 0180 END CAP.







| ITEM NO. | QTY. | PART NO. |
|----------|------|---------------------|
| 1 | 2 | 0180 END CAP |
| 2 | 1 | 0180 JAMB PORTION |
| 3 | 2 | 0180 NEEDLE BEARING |
| 4 | 1 | 0180 DOOR PORTION |
| 5 | 1 | 0180 PIVOT PIN |

(c) 2020 ABH Mfg., Inc.

printed in USA

Disclaimer: This template is to be used for installation, as shown, of said product and is not suitable for every application method. Custom applications, where door sizes, weights and conflicting hardware are a factor, need to be addressed with ABH and proper instructions provided. ABH is not liable for failure or performance of the product due to improper installation methods and/or use. Improper use and/or installation of this product will void the standard warranty.



www.abhmfg.com E-mail: abhinfo@abhmfg.com Architectural Builders Hardware Mfg., Inc. 1222 Ardmore Ave., Itasca, IL 60143 630.875.9900; FAX 800.9FAXABH (932.9224) 0180-03.DWG

0180

PAGE 1 OF 1 REVISED 08-31-20